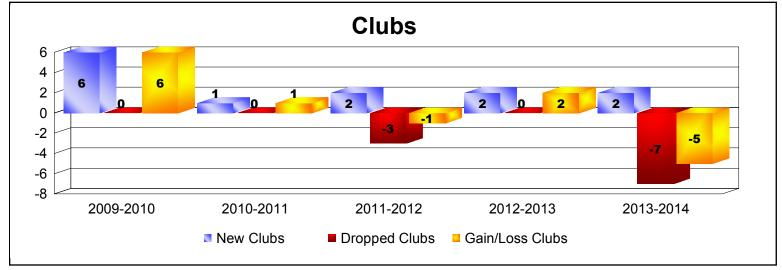
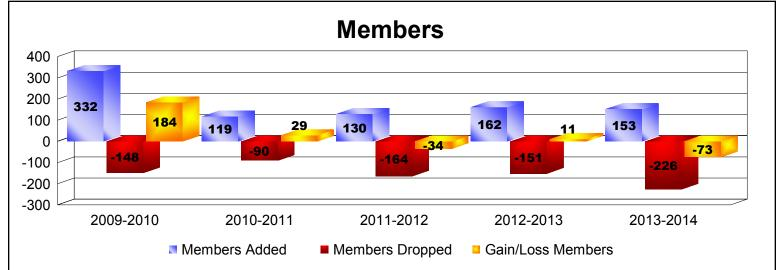
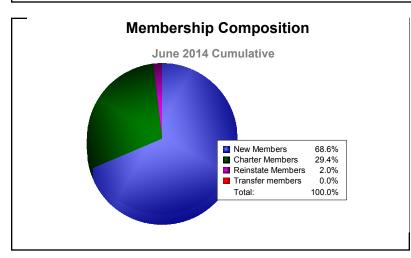
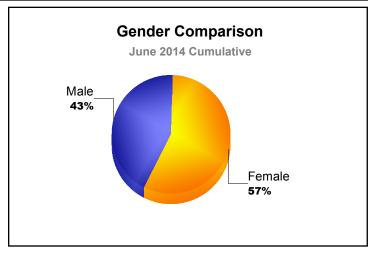
District O 1 As of June 2014 Cumulative

Year	New Clubs	Dropped Clubs	Gain/ Loss Clubs	New Members	Charter Members	Reinstate Members	Transfer Members	Total Member Added	Total Members Dropped	Gain/ Loss Members
2009-2010	6	0	6	172	138	16	6	332	-148	184
2010-2011	1	0	1	92	23	3	1	119	-90	29
2011-2012	2	-3	-1	73	49	5	3	130	-164	-34
2012-2013	2	0	2	112	47	1	2	162	-151	11
2013-2014	2	-7	-5	105	45	3	0	153	-226	-73
Average	3	-2	1	111	60	6	2	179	-156	23









MBR0065 Page 1 of 1 9/2/2014 12:32:40PM